U.S. SMALL BUSINESS ADMINISTRATION OFFICE OF ADVOCACY

REGULATION

RESEARCH

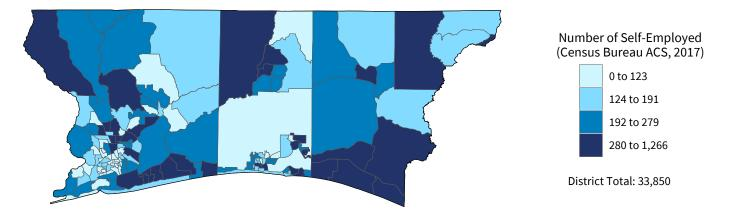
OUTREACH

Florida Congressional District 1

12,690 Small Employer Businesses**93.4%** of Employer Businesses

100,145 Small Business Employees48.0% of Employees

\$3.6 billion Small Business Payroll44.8% of Payroll



Employer Businesses, Employment, and Payroll by Industry (Census Bureau SUSB, 2016)

	Employer	Businesses	Employment		Payroll (\$1,000)	
Industry (Ranked by Small Employer Businesses)	Small	%	Small	%	Small	%
Construction	1,841	98.7	11,807	87.0	482,143	83.2
Professional, Scientific, and Technical Services	1,711	95.7	9,711	60.2	574,750	56.1
Retail Trade	1,572	85.3	11,455	30.1	364,673	37.6
Other Services (except Public Administration)	1,452	98.2	8,922	81.7	210,141	78.3
Health Care and Social Assistance	1,241	93.7	12,347	34.5	583,061	32.0
Real Estate and Rental and Leasing	1,013	95.3	3,595	74.5	139,525	75.4
Accommodation and Food Services	1,005	92.6	20,715	60.2	386,318	60.5
Administrative, Support, and Waste Management	834	92.6	5,297	45.1	195,238	46.9
Finance and Insurance	438	84.7	3,205	28.2	159,710	25.5
Wholesale Trade	425	81.3	3,017	51.7	143,577	51.1
Manufacturing	295	92.2	2,560	39.0	108,301	25.5
Transportation and Warehousing	293	86.9	1,488	34.4	57,087	26.4
Arts, Entertainment, and Recreation	230	97.9	2,271	75.6	49,395	83.8
Educational Services	162	93.6	2,053	36.5	59,813	52.8
Information	98	77.2	572	20.7	22,996	17.2
Agriculture, Forestry, Fishing and Hunting	49	100.0	183	100.0	6,624	100.0
Industries not classified	26	100.0	21	100.0	399	100.0
Utilities	24	88.9	666	29.6	32,830	19.2
Management of Companies and Enterprises	18	38.3	147	11.9	9,715	12.1
Mining, Quarrying, and Oil and Gas Extraction	15	100.0	113	100.0	7,155	100.0
District Total	12,690	93.4	100,145	48.0	3,593,451	44.8

U.S. SMALL BUSINESS ADMINISTRATION OFFICE OF ADVOCACY

REGULATION

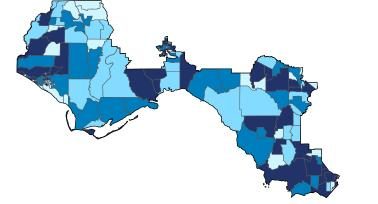
RESEARCH

OUTREACH

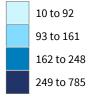
Florida Congressional District 2

11,772 Small Employer Businesses**94.1%** of Employer Businesses

- 98,151 Small Business Employees56.7% of Employees
- \$3.5 billion Small Business Payroll56.9% of Payroll



Number of Self-Employed (Census Bureau ACS, 2017)



District Total: 30,599

Employer Businesses, Employment, and Payroll by Industry (Census Bureau SUSB, 2016)

Industry (Ranked by Small Employer Businesses)	Employer Businesses		Employment		Payroll (\$1,000)	
	Small	%	Small	%	Small	%
Professional, Scientific, and Technical Services	1,666	95.1	8,449	56.5	538,587	70.1
Retail Trade	1,533	90.0	11,151	36.4	306,088	41.6
Other Services (except Public Administration)	1,495	98.0	9,435	93.1	288,402	93.7
Construction	1,470	99.5	8,500	93.2	311,988	88.9
Health Care and Social Assistance	1,146	93.1	15,669	49.8	660,221	49.3
Accommodation and Food Services	1,093	93.8	18,251	64.7	301,349	64.4
Administrative, Support, and Waste Management	652	94.1	4,132	63.6	119,360	61.1
Real Estate and Rental and Leasing	636	93.9	2,219	73.1	81,587	76.3
Finance and Insurance	416	86.7	3,714	63.6	186,105	56.4
Wholesale Trade	409	85.9	3,553	63.7	209,969	69.6
Transportation and Warehousing	294	88.8	1,439	33.4	51,062	28.0
Manufacturing	281	90.6	4,607	40.1	211,622	37.1
Arts, Entertainment, and Recreation	216	96.4	1,829	68.8	43,603	63.6
Agriculture, Forestry, Fishing and Hunting	180	98.9	1,357	98.0	52,328	98.0
Educational Services	153	97.5	1,839	92.5	44,755	87.5
Information	110	71.9	659	19.4	33,605	16.0
Management of Companies and Enterprises	30	58.8	614	61.2	35,878	62.0
Industries not classified	27	100.0	37	100.0	590	100.0
Utilities	17	70.8	569	51.8	38,965	44.8
Mining, Quarrying, and Oil and Gas Extraction	12	85.7	128	90.1	5,465	85.3
District Total	11,772	94.1	98,151	56.7	3,521,529	56.9

U.S. SMALL BUSINESS ADMINISTRATION OFFICE OF ADVOCACY

REGULATION

RESEARCH

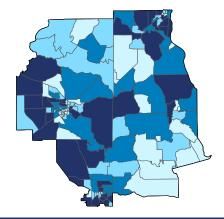
OUTREACH

Florida Congressional District 3


12,932 Small Employer Businesses**94.0%** of Employer Businesses

109,121 Small Business Employees50.4% of Employees

\$3.9 billion Small Business Payroll48.3% of Payroll



Number of Self-Employed (Census Bureau ACS, 2017)



District Total: 28,651

Employer Businesses, Employment, and Payroll by Industry (Census Bureau SUSB, 2016)

	Employer Businesses		Employment		Payroll (\$1,000)	
Industry (Ranked by Small Employer Businesses)	Small	%	Small	%	Small	%
Professional, Scientific, and Technical Services	1,774	97.2	8,486	73.5	435,022	73.0
Health Care and Social Assistance	1,687	94.2	20,178	38.3	879,903	35.0
Construction	1,628	99.3	11,049	96.0	433,047	94.1
Retail Trade	1,525	88.0	10,297	26.6	349,594	35.8
Other Services (except Public Administration)	1,504	98.2	8,733	85.1	211,864	76.5
Accommodation and Food Services	999	91.5	16,809	61.7	251,870	60.7
Administrative, Support, and Waste Management	854	93.9	6,001	51.5	162,225	52.7
Real Estate and Rental and Leasing	687	92.7	2,665	65.6	94,661	67.9
Finance and Insurance	465	86.6	3,298	45.4	158,827	42.0
Wholesale Trade	445	83.6	3,847	57.1	188,989	54.9
Manufacturing	373	90.8	6,063	47.0	265,318	40.2
Transportation and Warehousing	312	87.9	2,577	36.5	118,037	35.8
Educational Services	219	96.9	3,271	91.8	88,055	91.0
Arts, Entertainment, and Recreation	217	94.3	2,217	65.4	37,110	61.8
Information	132	84.6	1,366	31.7	77,680	31.2
Agriculture, Forestry, Fishing and Hunting	83	97.6	586	96.4	20,238	87.3
Management of Companies and Enterprises	33	54.1	753	44.7	47,612	46.8
Industries not classified	28	100.0	31	100.0	608	100.0
Utilities	11	68.8	-	-	-	-
Mining, Quarrying, and Oil and Gas Extraction	7	77.8	156	83.0	9,545	70.8
District Total	12,932	94.0	109,121	50.4	3,882,412	48.3

U.S. SMALL BUSINESS ADMINISTRATION OFFICE OF ADVOCACY

REGULATION

RESEARCH

OUTREACH

Florida Congressional District 4



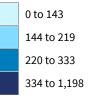
\$6.0 billion Small Business Payroll36.6% of Payroll

18,430 Small Employer Businesses**93.4**% of Employer Businesses

148,351 Small Business Employees**41.7%** of Employees



Number of Self-Employed (Census Bureau ACS, 2017)



District Total: 37,104

Employer Businesses, Employment, and Payroll by Industry (Census Bureau SUSB, 2016)

	Employer Businesses		Employment		Payroll (\$1,000)	
Industry (Ranked by Small Employer Businesses)	Small	%	Small	%	Small	%
Professional, Scientific, and Technical Services	3,197	96.4	15,848	65.8	989,909	64.6
Construction	2,269	98.4	15,629	83.7	738,419	79.7
Health Care and Social Assistance	1,995	95.0	20,332	39.1	1,000,714	37.4
Retail Trade	1,788	85.6	12,004	26.4	417,810	35.0
Other Services (except Public Administration)	1,779	97.0	11,173	78.8	297,984	59.3
Accommodation and Food Services	1,498	93.0	27,116	55.2	447,802	51.0
Administrative, Support, and Waste Management	1,296	92.0	9,438	34.7	348,542	34.0
Real Estate and Rental and Leasing	1,154	93.1	4,125	62.3	184,864	56.1
Finance and Insurance	783	83.8	4,527	12.5	350,364	12.7
Wholesale Trade	778	82.3	6,809	40.6	424,049	41.5
Transportation and Warehousing	638	84.8	5,108	26.3	181,805	23.5
Manufacturing	361	89.4	5,334	34.8	246,356	25.6
Arts, Entertainment, and Recreation	323	95.8	4,332	72.9	123,808	80.6
Educational Services	304	92.4	4,053	62.5	111,234	53.8
Information	178	80.5	977	15.6	54,784	12.9
Management of Companies and Enterprises	57	41.6	1,049	9.1	86,552	8.0
Agriculture, Forestry, Fishing and Hunting	51	98.1	335	69.9	18,308	65.8
Industries not classified	38	100.0	41	100.0	993	100.0
Utilities	12	85.7	84	36.7	8,052	33.4
Mining, Quarrying, and Oil and Gas Extraction	6	100.0	37	100.0	1,845	100.0
District Total	18,430	93.4	148,351	41.7	6,034,194	36.6

U.S. SMALL BUSINESS ADMINISTRATION OFFICE OF ADVOCACY

REGULATION

RESEARCH

OUTREACH


Florida Congressional District 5

10,975 Small Employer Businesses**91.8%** of Employer Businesses

107,065 Small Business Employees**46.3%** of Employees

\$4.3 billion Small Business Payroll42.6% of Payroll

Number of Self-Employed (Census Bureau ACS, 2017)



District Total: 20,267

Employer Businesses, Employment, and Payroll by Industry (Census Bureau SUSB, 2016)

Industry (Ranked by Small Employer Businesses)	Employer Businesses		Employment		Payroll (\$1,000)	
	Small	%	Small	%	Small	%
Retail Trade	1,518	87.3	10,910	29.1	356,101	35.1
Other Services (except Public Administration)	1,495	97.5	9,477	84.6	268,185	81.6
Construction	1,413	98.4	11,440	69.6	487,508	61.6
Professional, Scientific, and Technical Services	1,362	94.3	8,864	71.1	582,389	68.1
Health Care and Social Assistance	1,040	92.1	16,416	48.3	615,752	43.7
Accommodation and Food Services	843	91.2	12,505	50.9	176,002	48.3
Administrative, Support, and Waste Management	724	89.2	8,520	41.5	271,009	45.0
Real Estate and Rental and Leasing	484	88.8	2,199	54.4	86,188	37.1
Wholesale Trade	469	79.1	5,342	51.7	299,892	50.6
Transportation and Warehousing	401	84.6	3,502	30.3	149,471	23.9
Finance and Insurance	374	81.8	3,409	25.7	187,209	21.0
Manufacturing	370	87.3	6,252	47.2	269,160	36.6
Educational Services	174	91.1	3,751	75.8	112,634	67.8
Arts, Entertainment, and Recreation	133	93.0	2,425	51.9	269,656	87.6
Information	109	77.3	919	13.4	44,724	6.8
Agriculture, Forestry, Fishing and Hunting	42	100.0	191	100.0	7,605	100.0
Management of Companies and Enterprises	39	52.7	469	9.8	33,374	9.8
Industries not classified	20	100.0	33	100.0	945	100.0
Utilities	14	82.4	368	80.9	34,058	80.1
Mining, Quarrying, and Oil and Gas Extraction	6	85.7	73	46.8	3,704	38.2
District Total	10,975	91.8	107,065	46.3	4,255,566	42.6

U.S. SMALL BUSINESS ADMINISTRATION **OFFICE OF ADVOCACY**

REGULATION

RESEARCH

OUTREACH

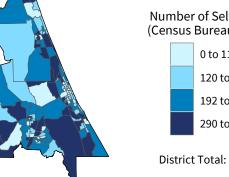
Florida Congressional District 6



\$3.3 billion Small Business Payroll 52.7% of Payroll

13,981 Small Employer Businesses **95.4%** of Employer Businesses





Number of Self-Employed (Census Bureau ACS, 2017)



District Total: 34,511

Employer Businesses, Employment, and Payroll by Industry (Census Bureau SUSB, 2016)

	Employer	Businesses	Employ	/ment	Payroll (\$1	Payroll (\$1,000)	
Industry (Ranked by Small Employer Businesses)	Small	%	Small	%	Small	%	
Construction	2,164	99.5	11,382	98.4	454,344	97.5	
Professional, Scientific, and Technical Services	1,684	98.2	6,645	84.7	309,960	84.9	
Retail Trade	1,647	89.5	10,527	30.5	349,764	38.9	
Other Services (except Public Administration)	1,572	98.4	8,206	87.6	207,980	77.1	
Health Care and Social Assistance	1,434	94.3	15,046	43.8	688,946	46.4	
Accommodation and Food Services	1,189	94.1	18,180	65.2	292,822	63.5	
Administrative, Support, and Waste Management	1,072	96.6	5,626	63.7	165,700	65.1	
Real Estate and Rental and Leasing	880	95.2	2,837	76.5	94,572	74.8	
Wholesale Trade	525	90.1	3,147	63.6	140,387	57.6	
Finance and Insurance	479	87.1	2,337	38.8	111,855	32.3	
Manufacturing	399	93.7	5,445	50.4	238,639	48.2	
Transportation and Warehousing	334	95.7	1,778	61.3	59,384	51.6	
Arts, Entertainment, and Recreation	269	96.4	2,621	42.2	59,881	47.0	
Educational Services	159	94.6	1,508	22.1	38,101	16.2	
Information	125	84.5	922	24.5	28,381	21.0	
Agriculture, Forestry, Fishing and Hunting	29	100.0	122	100.0	2,668	100.0	
Industries not classified	16	100.0	18	100.0	376	100.0	
Management of Companies and Enterprises	15	46.9	179	19.0	9,192	9.8	
Utilities	10	71.4	56	9.9	3,651	6.6	
Mining, Quarrying, and Oil and Gas Extraction	3	75.0	-	-	-	-	
District Total	13,981	95.4	96,594	53.3	3,257,082	52.7	

U.S. SMALL BUSINESS ADMINISTRATION OFFICE OF ADVOCACY

REGULATION

RESEARCH

OUTREACH

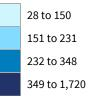
Florida Congressional District 7

19,455 Small Employer Businesses**94.4%** of Employer Businesses

154,976 Small Business Employees45.3% of Employees

\$6.7 billion Small Business Payroll40.3% of Payroll

Number of Self-Employed (Census Bureau ACS, 2017)



District Total: 41,108

Employer Businesses, Employment, and Payroll by Industry (Census Bureau SUSB, 2016)

	Employer Businesses		Employment		Payroll (\$1,000)	
Industry (Ranked by Small Employer Businesses)	Small	%	Small	%	Small	%
Professional, Scientific, and Technical Services	4,021	96.5	21,814	64.2	1,410,992	56.7
Construction	2,230	98.8	17,964	82.8	870,879	77.8
Health Care and Social Assistance	2,110	95.3	20,505	39.1	1,009,008	35.0
Retail Trade	1,767	87.8	13,546	29.1	448,748	34.9
Other Services (except Public Administration)	1,762	97.3	11,383	63.4	311,979	57.4
Administrative, Support, and Waste Management	1,389	93.5	15,277	45.5	565,355	46.1
Real Estate and Rental and Leasing	1,228	94.6	4,038	56.7	178,154	57.1
Accommodation and Food Services	1,197	91.1	18,080	51.9	299,560	50.2
Finance and Insurance	998	86.0	6,496	25.8	448,458	24.6
Wholesale Trade	927	91.2	6,091	68.8	324,057	55.4
Manufacturing	521	95.4	6,707	75.2	296,133	73.5
Arts, Entertainment, and Recreation	363	96.8	3,068	53.3	82,419	30.6
Educational Services	336	91.3	5,021	42.9	162,133	35.6
Information	267	81.7	2,095	15.5	122,783	11.8
Transportation and Warehousing	267	91.4	1,296	39.0	51,932	34.4
Management of Companies and Enterprises	61	44.2	1,402	9.0	124,340	8.9
Industries not classified	37	100.0	57	100.0	687	100.0
Agriculture, Forestry, Fishing and Hunting	11	100.0	60	100.0	3,250	100.0
Utilities	8	66.7	52	6.6	3,932	6.0
Mining, Quarrying, and Oil and Gas Extraction	4	100.0	24	100.0	905	100.0
District Total	19,455	94.4	154,976	45.3	6,715,704	40.3

U.S. SMALL BUSINESS ADMINISTRATION OFFICE OF ADVOCACY

REGULATION

RESEARCH

OUTREACH

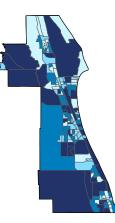
Florida Congressional District 8



\$4.2 billion Small Business Payroll45.4% of Payroll

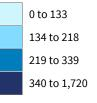
15,007 Small Employer Businesses**94.9%** of Employer Businesses

113,427 Small Business Employees**51.8%** of Employees



Number of Self-Employed

(Census Bureau ACS, 2017)



District Total: 35,286

Employer Businesses, Employment, and Payroll by Industry (Census Bureau SUSB, 2016)

	Employer Businesses		Employment		Payroll (\$1,000)	
Industry (Ranked by Small Employer Businesses)	Small	%	Small	%	Small	%
Professional, Scientific, and Technical Services	2,169	97.1	9,812	63.4	617,414	54.6
Construction	2,053	99.4	12,251	94.9	523,100	92.6
Retail Trade	1,730	89.2	12,384	32.1	409,919	41.3
Health Care and Social Assistance	1,650	94.5	17,006	44.0	753,738	43.2
Other Services (except Public Administration)	1,624	98.7	9,628	91.7	247,599	90.5
Administrative, Support, and Waste Management	1,202	95.0	7,171	47.3	211,787	41.5
Accommodation and Food Services	1,136	93.9	19,661	69.4	311,219	67.4
Real Estate and Rental and Leasing	903	95.1	2,538	65.2	86,247	63.8
Wholesale Trade	550	88.1	3,388	65.7	246,257	68.7
Finance and Insurance	524	85.3	2,370	39.0	126,706	32.7
Manufacturing	501	95.2	6,923	34.7	316,421	19.9
Transportation and Warehousing	332	91.7	1,771	32.8	64,329	23.7
Arts, Entertainment, and Recreation	259	96.3	3,824	67.7	92,014	63.7
Educational Services	187	93.0	2,062	34.6	61,228	35.2
Information	124	79.5	1,223	31.2	62,191	25.9
Management of Companies and Enterprises	38	70.4	772	30.1	47,707	24.7
Agriculture, Forestry, Fishing and Hunting	35	100.0	533	100.0	11,556	100.0
Industries not classified	28	100.0	27	100.0	771	100.0
Utilities	9	75.0	51	13.0	1,422	3.8
Mining, Quarrying, and Oil and Gas Extraction	8	100.0	32	100.0	1,287	100.0
District Total	15,007	94.9	113,427	51.8	4,192,912	45.4

U.S. SMALL BUSINESS ADMINISTRATION OFFICE OF ADVOCACY

REGULATION

RESEARCH

OUTREACH

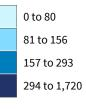
Florida Congressional District 9



\$2.5 billion Small Business Payroll35.0% of Payroll

10,814 Small Employer Businesses**94.0%** of Employer Businesses

Number of Self-Employed (Census Bureau ACS, 2017)



District Total: 29,183

Employer Businesses, Employment, and Payroll by Industry (Census Bureau SUSB, 2016)

	Employer Businesses		Employment		Payroll (\$1,000)	
Industry (Ranked by Small Employer Businesses)	Small	%	Small	%	Small	%
Construction	1,531	99.4	7,818	69.0	311,839	65.0
Retail Trade	1,233	88.8	7,437	22.0	211,454	25.1
Professional, Scientific, and Technical Services	1,216	97.4	4,136	75.0	193,733	73.2
Other Services (except Public Administration)	1,130	98.2	6,569	37.0	162,355	34.2
Health Care and Social Assistance	1,068	92.8	10,641	39.8	497,334	38.4
Administrative, Support, and Waste Management	900	95.2	5,127	62.0	141,100	61.4
Real Estate and Rental and Leasing	888	94.0	3,262	46.1	113,207	46.7
Accommodation and Food Services	876	89.5	11,404	36.3	178,148	30.3
Transportation and Warehousing	499	92.2	2,172	22.3	86,054	14.7
Wholesale Trade	411	89.0	2,549	48.4	111,234	42.4
Finance and Insurance	291	82.9	1,445	20.5	75,578	16.7
Manufacturing	248	85.8	3,235	30.9	137,217	21.0
Arts, Entertainment, and Recreation	202	94.8	2,794	32.2	74,766	33.9
Educational Services	163	97.0	2,679	70.4	74,161	62.1
Information	102	80.3	728	21.8	64,448	25.5
Agriculture, Forestry, Fishing and Hunting	32	100.0	636	100.0	15,196	100.0
Industries not classified	19	100.0	16	100.0	503	100.0
Management of Companies and Enterprises	13	34.2	705	39.0	31,001	35.0
Utilities	13	65.0	44	13.6	1,985	6.5
Mining, Quarrying, and Oil and Gas Extraction	7	77.8	97	70.8	3,685	57.8
District Total	10,814	94.0	73,494	38.0	2,484,998	35.0

73,494 Small Business Employees

38.0% of Employees

U.S. SMALL BUSINESS ADMINISTRATION OFFICE OF ADVOCACY

REGULATION

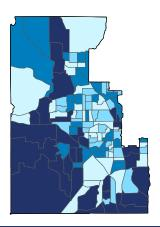
RESEARCH

OUTREACH


Florida Congressional District 10

17,271 Small Employer Businesses
92.4% of Employer Businesses
152,279 Small Business Employees
31.8% of Employees

\$6.1 billion Small Business Payroll31.3% of Payroll



Number of Self-Employed (Census Bureau ACS, 2017)



District Total: 34,316

Employer Businesses, Employment, and Payroll by Industry (Census Bureau SUSB, 2016)

	Employer Businesses		Employment		Payroll (\$1,000)	
Industry (Ranked by Small Employer Businesses)	Small	%	Small	%	Small	%
Professional, Scientific, and Technical Services	2,551	95.6	13,974	50.6	879,875	44.7
Construction	1,976	97.6	17,327	84.5	810,203	75.7
Retail Trade	1,924	85.3	14,623	23.9	475,352	30.8
Other Services (except Public Administration)	1,625	96.8	11,488	72.4	317,847	64.1
Health Care and Social Assistance	1,470	94.9	13,340	39.4	584,122	39.5
Administrative, Support, and Waste Management	1,377	92.0	13,112	35.2	436,441	35.3
Accommodation and Food Services	1,293	88.6	23,720	23.2	501,358	19.6
Real Estate and Rental and Leasing	1,263	92.9	6,009	35.9	355,141	35.5
Wholesale Trade	1,100	83.4	9,885	44.0	500,671	40.9
Transportation and Warehousing	685	84.8	4,998	18.4	171,241	13.4
Manufacturing	520	89.7	9,218	46.9	426,022	33.8
Finance and Insurance	518	82.4	3,444	35.4	236,020	32.1
Arts, Entertainment, and Recreation	393	96.3	5,053	10.2	144,004	11.2
Educational Services	277	91.7	3,104	59.4	97,791	50.1
Information	244	86.8	1,523	17.3	84,740	14.3
Management of Companies and Enterprises	55	39.9	1,180	5.9	104,532	6.4
Industries not classified	35	100.0	48	100.0	1,300	100.0
Agriculture, Forestry, Fishing and Hunting	13	92.9	198	23.4	6,406	21.0
Utilities	7	77.8	25	-	663	-
Mining, Quarrying, and Oil and Gas Extraction	3	75.0	10	26.3	361	23.9
District Total	17,271	92.4	152,279	31.8	6,134,090	31.3

U.S. SMALL BUSINESS ADMINISTRATION OFFICE OF ADVOCACY

REGULATION

RESEARCH

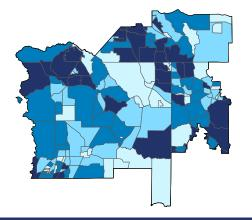
OUTREACH

Florida Congressional District 11


10,023 Small Employer Businesses**95.3%** of Employer Businesses

76,178 Small Business Employees54.1% of Employees

\$2.5 billion Small Business Payroll53.6% of Payroll



Number of Self-Employed (Census Bureau ACS, 2017)



District Total: 28,337

Employer Businesses, Employment, and Payroll by Industry (Census Bureau SUSB, 2016)

	Employer Businesses		Employment		Payroll (\$1	Payroll (\$1,000)	
Industry (Ranked by Small Employer Businesses)	Small	%	Small	%	Small	%	
Construction	1,515	99.3	9,240	89.2	361,362	86.7	
Retail Trade	1,251	90.8	8,099	28.0	281,622	37.6	
Health Care and Social Assistance	1,242	93.7	16,559	45.5	696,912	45.2	
Other Services (except Public Administration)	1,177	98.0	6,038	87.9	133,894	85.8	
Professional, Scientific, and Technical Services	1,055	98.0	4,508	92.4	194,032	92.5	
Administrative, Support, and Waste Management	784	95.8	5,394	59.2	144,964	60.1	
Accommodation and Food Services	749	93.6	10,661	61.7	164,538	61.4	
Real Estate and Rental and Leasing	655	96.6	1,957	67.8	52,768	68.6	
Finance and Insurance	356	87.3	1,825	54.3	82,032	46.6	
Wholesale Trade	336	89.8	1,828	65.7	76,356	62.9	
Transportation and Warehousing	289	94.4	1,326	43.1	42,897	33.2	
Manufacturing	251	93.7	4,391	77.0	160,460	70.2	
Arts, Entertainment, and Recreation	155	95.7	1,649	82.6	28,830	81.8	
Educational Services	96	98.0	1,686	74.0	52,105	76.5	
Information	60	77.9	204	7.7	7,467	5.8	
Agriculture, Forestry, Fishing and Hunting	31	100.0	90	100.0	2,557	100.0	
Management of Companies and Enterprises	13	52.0	73	12.5	4,982	16.8	
Utilities	13	72.2	507	37.2	39,971	29.7	
Industries not classified	12	100.0	19	100.0	273	100.0	
Mining, Quarrying, and Oil and Gas Extraction	11	78.6	124	44.6	6,722	43.0	
District Total	10,023	95.3	76,178	54.1	2,534,744	53.6	

U.S. SMALL BUSINESS ADMINISTRATION OFFICE OF ADVOCACY

REGULATION

RESEARCH

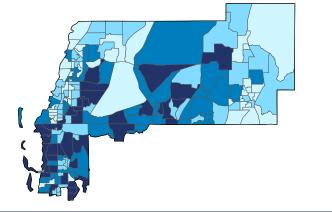
OUTREACH

Florida Congressional District 12

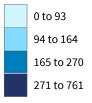
13,708 Small Employer Businesses**95.5%** of Employer Businesses

91,714 Small Business Employees **54.4%** of Employees

\$3.4 billion Small Business Payroll55.2% of Payroll



Number of Self-Employed (Census Bureau ACS, 2017)



District Total: 34,580

Employer Businesses, Employment, and Payroll by Industry (Census Bureau SUSB, 2016)

	Employer Businesses		Employment		Payroll (\$1,000)	
Industry (Ranked by Small Employer Businesses)	Small	%	Small	%	Small	%
Professional, Scientific, and Technical Services	2,113	98.4	8,051	65.1	439,802	63.4
Construction	1,722	99.9	11,164	97.8	451,148	97.0
Health Care and Social Assistance	1,605	95.0	14,072	40.7	610,629	38.1
Retail Trade	1,444	87.0	9,841	28.1	343,549	37.7
Other Services (except Public Administration)	1,358	98.3	6,991	85.1	179,692	87.5
Administrative, Support, and Waste Management	1,092	96.0	7,330	73.4	232,285	73.1
Accommodation and Food Services	908	93.0	12,268	56.5	195,696	54.5
Real Estate and Rental and Leasing	855	94.7	2,376	75.7	87,713	76.3
Wholesale Trade	624	94.7	3,496	82.1	174,860	85.0
Finance and Insurance	616	90.1	2,823	37.4	140,962	43.3
Manufacturing	413	96.7	5,223	72.7	215,069	64.9
Transportation and Warehousing	306	97.1	1,362	85.1	49,751	82.2
Arts, Entertainment, and Recreation	224	97.0	2,045	79.8	36,939	80.9
Educational Services	204	98.1	2,181	60.3	65,425	55.4
Information	159	88.8	1,051	46.3	58,097	43.5
Agriculture, Forestry, Fishing and Hunting	31	100.0	124	100.0	2,975	100.0
Industries not classified	26	100.0	37	100.0	804	100.0
Management of Companies and Enterprises	26	53.1	460	24.4	30,531	24.4
Utilities	12	85.7	801	81.7	46,007	69.3
Mining, Quarrying, and Oil and Gas Extraction	4	100.0	18	100.0	819	100.0
District Total	13,708	95.5	91,714	54.4	3,362,753	55.2

This small business profile incorporates statistics on self-employment and small employer businesses from the 2017 American Community Survey (ACS) and the 2016 Statistics of US Businesses (SUSB), respectively. Small businesses are defined for this profile as firms employing fewer than 500 employees. District lines reflect the 115th Congress. For more information, please visit http://advocacy.sba.gov.

100

U.S. SMALL BUSINESS ADMINISTRATION OFFICE OF ADVOCACY

REGULATION

RESEARCH

OUTREACH

Florida Congressional District 13

17,423Small Employer Businesses14695.3%of Employer Businesses48.

146,065 Small Business Employees48.5% of Employees

\$5.8 billion Small Business Payroll42.6% of Payroll



Number of Self-Employed (Census Bureau ACS, 2017)

District Total: 38,820

Employer Businesses, Employment, and Payroll by Industry (Census Bureau SUSB, 2016)

Industry (Ranked by Small Employer Businesses)	Employer Businesses		Employment		Payroll (\$1,000)	
	Small	%	Small	%	Small	%
Professional, Scientific, and Technical Services	2,980	98.1	15,331	70.8	905,151	66.7
Retail Trade	1,943	90.5	12,627	32.3	403,436	37.8
Health Care and Social Assistance	1,850	94.8	21,533	36.6	999,644	34.1
Other Services (except Public Administration)	1,798	97.7	9,991	66.3	280,026	71.6
Construction	1,673	99.3	11,735	88.5	509,062	82.6
Accommodation and Food Services	1,345	93.9	21,819	64.4	408,522	64.5
Administrative, Support, and Waste Management	1,136	93.8	9,403	47.4	322,403	44.8
Real Estate and Rental and Leasing	1,102	95.2	4,498	66.9	179,938	69.0
Wholesale Trade	883	90.9	7,790	59.1	403,086	51.8
Finance and Insurance	786	87.9	5,485	27.8	372,770	22.8
Manufacturing	771	94.4	13,095	52.2	571,072	42.1
Arts, Entertainment, and Recreation	335	98.0	4,218	74.5	96,254	44.3
Transportation and Warehousing	304	93.3	1,851	45.4	61,557	39.4
Educational Services	265	95.0	3,482	64.6	125,474	69.8
Information	211	86.8	1,936	20.3	124,022	23.1
Management of Companies and Enterprises	41	44.6	823	9.6	49,730	6.6
Industries not classified	25	100.0	30	100.0	866	100.0
Agriculture, Forestry, Fishing and Hunting	19	100.0	37	100.0	1,341	100.0
Mining, Quarrying, and Oil and Gas Extraction	7	87.5	14	93.3	575	90.1
Utilities	5	62.5	-	-	-	-
District Total	17,423	95.3	146,065	48.5	5,846,661	42.6

U.S. SMALL BUSINESS ADMINISTRATION OFFICE OF ADVOCACY

REGULATION

RESEARCH

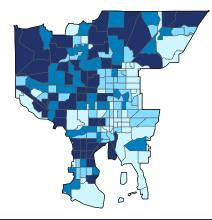
OUTREACH

Florida Congressional District 14

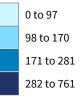
19,000 Small Employer Businesses**92.7%** of Employer Businesses

161,344 Small Business Employees38.0% of Employees

\$7.8 billion Small Business Payroll35.3% of Payroll



Number of Self-Employed (Census Bureau ACS, 2017)



District Total: 37,832

Employer Businesses, Employment, and Payroll by Industry (Census Bureau SUSB, 2016)

	Employer Businesses		Employment		Payroll (\$1,000)	
Industry (Ranked by Small Employer Businesses)	Small	%	Small	%	Small	%
Professional, Scientific, and Technical Services	4,000	95.8	27,638	55.3	1,953,329	47.8
Health Care and Social Assistance	2,161	95.5	20,285	32.2	1,006,229	28.9
Retail Trade	2,105	88.1	13,419	31.1	456,001	37.9
Other Services (except Public Administration)	1,762	96.9	11,890	67.6	386,814	73.5
Construction	1,631	97.3	13,780	69.9	659,152	66.1
Accommodation and Food Services	1,204	90.1	15,781	38.6	281,799	33.5
Real Estate and Rental and Leasing	1,184	93.2	4,842	56.7	242,560	56.1
Administrative, Support, and Waste Management	1,162	89.0	13,075	26.9	529,731	32.1
Wholesale Trade	1,069	84.8	10,995	53.8	645,451	53.6
Finance and Insurance	925	82.1	7,076	19.3	494,818	16.9
Manufacturing	480	93.0	7,424	59.3	338,051	49.0
Transportation and Warehousing	429	81.7	2,585	20.4	124,508	18.6
Educational Services	307	91.6	4,586	49.0	159,356	43.2
Arts, Entertainment, and Recreation	291	94.5	3,734	28.9	186,855	35.3
Information	246	80.7	2,447	16.2	181,454	14.0
Management of Companies and Enterprises	59	40.7	1,595	13.2	147,638	13.3
Industries not classified	37	100.0	39	100.0	964	100.0
Agriculture, Forestry, Fishing and Hunting	11	100.0	25	100.0	2,241	100.0
Utilities	9	75.0	118	8.2	16,260	10.4
Mining, Quarrying, and Oil and Gas Extraction	3	75.0	10	90.9	321	95.5
District Total	19,000	92.7	161,344	38.0	7,813,532	35.3

U.S. SMALL BUSINESS ADMINISTRATION OFFICE OF ADVOCACY

REGULATION

RESEARCH

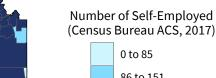
OUTREACH

Florida Congressional District 15

12,211 Small Employer Businesses**92.2%** of Employer Businesses

107,223 Small Business Employees**41.9%** of Employees

\$4.1 billion Small Business Payroll38.5% of Payroll





District Total: 29,790

Employer Businesses, Employment, and Payroll by Industry (Census Bureau SUSB, 2016)

Industry (Ranked by Small Employer Businesses)	Employer Businesses		Employment		Payroll (\$1,000)	
	Small	%	Small	%	Small	%
Construction	1,733	98.1	15,922	81.9	721,051	75.7
Professional, Scientific, and Technical Services	1,598	95.3	7,857	53.9	425,406	55.2
Retail Trade	1,378	85.5	10,702	26.8	377,487	33.8
Other Services (except Public Administration)	1,319	97.2	9,076	82.3	231,403	78.3
Health Care and Social Assistance	1,261	92.4	13,537	40.0	562,758	35.4
Administrative, Support, and Waste Management	965	93.3	8,240	46.2	239,312	48.6
Wholesale Trade	743	83.4	7,376	43.5	389,915	42.0
Real Estate and Rental and Leasing	736	92.0	3,344	65.4	124,603	55.3
Accommodation and Food Services	733	88.0	11,104	44.9	172,427	43.3
Finance and Insurance	490	84.0	2,535	14.5	139,093	13.4
Transportation and Warehousing	396	86.5	3,641	29.2	162,148	29.2
Manufacturing	351	85.0	6,818	40.7	315,190	36.0
Educational Services	185	93.0	2,852	48.1	77,785	41.1
Arts, Entertainment, and Recreation	181	94.3	2,036	64.3	35,983	75.8
Information	102	79.1	1,058	18.6	51,624	11.7
Management of Companies and Enterprises	27	36.0	868	8.3	59,780	8.7
Agriculture, Forestry, Fishing and Hunting	17	100.0	85	100.0	3,256	100.0
Industries not classified	14	100.0	30	100.0	463	100.0
Utilities	12	85.7	61	20.0	3,761	12.7
Mining, Quarrying, and Oil and Gas Extraction	7	77.8	81	75.0	4,878	76.1
District Total	12,211	92.2	107,223	41.9	4,098,323	38.5

U.S. SMALL BUSINESS ADMINISTRATION OFFICE OF ADVOCACY

\$5.0 billion Small Business Payroll

of Payroll

REGULATION

RESEARCH

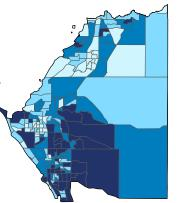
OUTREACH

53.9%

Florida Congressional District 16

17,354 Small Employer Businesses**95.1%** of Employer Businesses

127,462 Small Business Employees55.6% of Employees



Number of Self-Employed

(Census Bureau ACS, 2017)



District Total: 44,117

Employer Businesses, Employment, and Payroll by Industry (Census Bureau SUSB, 2016)

Industry (Ranked by Small Employer Businesses)	Employer Businesses		Employment		Payroll (\$1,000)	
	Small	%	Small	%	Small	%
Professional, Scientific, and Technical Services	2,615	97.8	11,261	78.3	652,907	71.2
Construction	2,453	99.3	14,644	92.6	633,902	87.1
Health Care and Social Assistance	1,844	94.9	20,015	46.9	891,922	47.5
Retail Trade	1,779	87.0	11,787	29.2	401,657	37.7
Other Services (except Public Administration)	1,729	98.3	9,314	91.6	252,434	91.7
Administrative, Support, and Waste Management	1,488	96.7	10,759	70.0	378,192	71.9
Real Estate and Rental and Leasing	1,275	96.2	4,277	72.3	191,696	68.8
Accommodation and Food Services	1,112	92.7	18,306	60.8	329,198	58.9
Wholesale Trade	766	91.2	4,848	57.9	252,189	51.7
Finance and Insurance	709	86.9	3,228	43.8	213,496	36.1
Manufacturing	510	93.6	7,653	57.2	350,955	49.1
Transportation and Warehousing	315	90.8	1,485	26.6	60,433	24.2
Arts, Entertainment, and Recreation	311	96.3	4,663	83.4	120,207	87.3
Educational Services	244	96.1	2,308	54.8	77,176	52.5
Information	158	85.4	1,488	42.1	92,213	44.4
Management of Companies and Enterprises	40	49.4	942	25.8	82,542	21.7
Agriculture, Forestry, Fishing and Hunting	29	93.5	317	19.3	12,428	28.9
Industries not classified	22	100.0	24	100.0	624	100.0
Utilities	9	64.3	90	10.1	2,816	3.4
Mining, Quarrying, and Oil and Gas Extraction	6	85.7	53	-	2,680	-
District Total	17,354	95.1	127,462	55.6	4,999,667	53.9

U.S. SMALL BUSINESS ADMINISTRATION OFFICE OF ADVOCACY

REGULATION

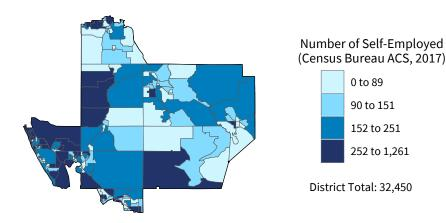
RESEARCH

OUTREACH

Florida Congressional District 17

11,358 Small Employer Businesses**95.5%** of Employer Businesses

- 78,884 Small Business Employees57.3% of Employees
- \$2.7 billion Small Business Payroll55.7% of Payroll



Employer Businesses, Employment, and Payroll by Industry (Census Bureau SUSB, 2016)

Industry (Pankod by Small Employer Businesses)	Employer Businesses		Employment		Payroll (\$1,000)	
Industry (Ranked by Small Employer Businesses)	Small	%	Small	%	Small	%
Construction	1,929	99.5	10,706	94.9	447,506	92.8
Other Services (except Public Administration)	1,372	98.8	6,416	94.6	168,146	95.0
Retail Trade	1,326	90.7	9,049	30.2	305,379	39.0
Professional, Scientific, and Technical Services	1,228	98.3	4,514	91.7	206,585	87.8
Health Care and Social Assistance	1,211	93.4	13,322	46.8	526,965	43.9
Administrative, Support, and Waste Management	970	96.7	5,727	71.7	176,896	67.4
Accommodation and Food Services	778	93.5	11,418	68.8	178,927	67.8
Real Estate and Rental and Leasing	707	95.3	1,830	70.0	57,907	67.8
Wholesale Trade	391	90.3	2,698	78.0	126,854	76.4
Finance and Insurance	386	87.9	2,123	51.0	105,673	47.5
Transportation and Warehousing	309	94.2	1,762	53.8	64,693	50.0
Manufacturing	292	90.4	3,749	42.0	160,033	36.8
Arts, Entertainment, and Recreation	173	94.0	2,601	83.5	47,090	78.9
Educational Services	106	97.2	1,023	89.7	28,493	87.2
Information	79	79.8	585	40.1	20,814	32.6
Agriculture, Forestry, Fishing and Hunting	68	98.6	409	94.0	13,267	94.7
Utilities	27	79.4	666	58.4	46,405	45.1
Industries not classified	20	100.0	39	100.0	569	100.0
Management of Companies and Enterprises	12	37.5	138	15.4	11,714	21.4
Mining, Quarrying, and Oil and Gas Extraction	9	90.0	109	-	4,707	-
District Total	11,358	95.5	78,884	57.3	2,698,623	55.7

U.S. SMALL BUSINESS ADMINISTRATION OFFICE OF ADVOCACY

REGULATION

RESEARCH

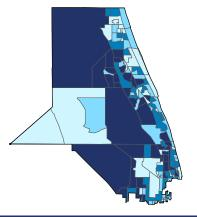
OUTREACH

Florida Congressional District 18

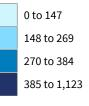
18,368 Small Employer Businesses**95.8%** of Employer Businesses

124,913 Small Business Employees55.8% of Employees

\$5.0 billion Small Business Payroll51.6% of Payroll



Number of Self-Employed (Census Bureau ACS, 2017)



District Total: 46,698

Employer Businesses, Employment, and Payroll by Industry (Census Bureau SUSB, 2016)

	Employer Businesses		Employment		Payroll (\$1,000)	
Industry (Ranked by Small Employer Businesses)	Small	%	Small	%	Small	%
Professional, Scientific, and Technical Services	3,006	98.0	12,567	78.1	842,375	81.7
Construction	2,541	99.8	13,688	99.2	571,464	98.8
Health Care and Social Assistance	2,186	96.0	18,847	49.8	865,428	48.8
Retail Trade	1,759	88.1	11,376	28.3	383,066	35.5
Other Services (except Public Administration)	1,755	98.3	10,750	90.1	297,547	85.6
Administrative, Support, and Waste Management	1,566	96.7	8,846	48.5	304,435	42.6
Real Estate and Rental and Leasing	1,111	95.9	3,698	73.1	149,353	68.8
Accommodation and Food Services	1,065	92.8	17,241	59.6	297,893	56.1
Finance and Insurance	788	88.9	3,376	45.1	232,120	37.1
Wholesale Trade	772	92.5	4,379	68.1	238,416	64.1
Manufacturing	494	96.5	5,474	72.3	270,080	61.7
Transportation and Warehousing	413	93.9	1,942	34.6	76,350	32.3
Arts, Entertainment, and Recreation	394	97.3	6,491	82.4	187,428	85.0
Educational Services	244	94.9	3,484	81.6	112,354	78.0
Information	174	85.7	1,537	39.9	102,071	40.6
Agriculture, Forestry, Fishing and Hunting	51	100.0	503	100.0	14,196	100.0
Management of Companies and Enterprises	40	54.8	471	14.4	34,242	9.0
Industries not classified	32	100.0	33	100.0	760	100.0
Utilities	24	85.7	109	-	7,040	-
Mining, Quarrying, and Oil and Gas Extraction	9	90.0	101	94.4	6,549	94.9
District Total	18,368	95.8	124,913	55.8	4,993,167	51.6

U.S. SMALL BUSINESS ADMINISTRATION OFFICE OF ADVOCACY

REGULATION

RESEARCH

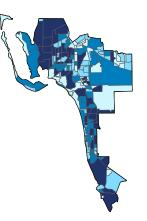
OUTREACH

Florida Congressional District 19

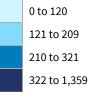
20,958 Small Employer Businesses95.4% of Employer Businesses

176,391 Small Business Employees**58.7%** of Employees

\$6.9 billion Small Business Payroll56.3% of Payroll



Number of Self-Employed (Census Bureau ACS, 2017)



District Total: 45,038

Employer Businesses, Employment, and Payroll by Industry (Census Bureau SUSB, 2016)

Industry (Ranked by Small Employer Businesses)	Employer Businesses		Employment		Payroll (\$1,000)	
	Small	%	Small	%	Small	%
Professional, Scientific, and Technical Services	3,139	97.9	13,255	81.0	815,874	70.5
Construction	3,014	99.1	26,863	92.8	1,226,552	88.7
Retail Trade	2,222	88.3	17,707	31.5	638,426	40.0
Other Services (except Public Administration)	2,219	98.4	13,731	91.2	385,398	89.2
Real Estate and Rental and Leasing	2,040	96.9	5,999	74.0	260,177	72.9
Health Care and Social Assistance	1,868	95.6	24,205	48.2	1,165,545	43.8
Administrative, Support, and Waste Management	1,624	95.8	10,732	60.5	358,871	63.9
Accommodation and Food Services	1,516	93.3	29,911	59.8	561,903	56.3
Finance and Insurance	827	87.0	3,797	43.2	268,862	35.8
Wholesale Trade	720	87.9	5,080	56.6	252,746	45.8
Manufacturing	477	96.6	4,964	65.8	214,575	60.9
Arts, Entertainment, and Recreation	427	97.5	9,796	84.1	288,140	85.7
Transportation and Warehousing	418	91.1	2,851	49.5	107,796	44.0
Educational Services	217	96.0	3,835	91.8	124,079	88.3
Information	196	88.3	2,306	41.9	164,527	48.5
Management of Companies and Enterprises	46	57.5	766	17.3	40,790	12.6
Agriculture, Forestry, Fishing and Hunting	20	100.0	192	100.0	3,214	100.0
Industries not classified	20	100.0	13	100.0	515	100.0
Utilities	18	85.7	248	45.7	14,527	31.2
Mining, Quarrying, and Oil and Gas Extraction	9	90.0	140	72.9	6,936	63.7
District Total	20,958	95.4	176,391	58.7	6,899,453	56.3

U.S. SMALL BUSINESS ADMINISTRATION OFFICE OF ADVOCACY

REGULATION

RESEARCH

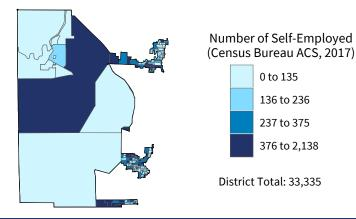
OUTREACH

Florida Congressional District 20

14,247 Small Employer Businesses**93.4%** of Employer Businesses

118,934 Small Business Employees**46.5%** of Employees

\$5.1 billion Small Business Payroll42.5% of Payroll



Employer Businesses, Employment, and Payroll by Industry (Census Bureau SUSB, 2016)

	Employer Businesses		Employment		Payroll (\$1,000)	
Industry (Ranked by Small Employer Businesses)	Small	%	Small	%	Small	%
Professional, Scientific, and Technical Services	1,952	96.3	9,754	57.2	610,532	58.5
Retail Trade	1,775	89.4	12,392	34.6	456,981	40.9
Construction	1,595	98.7	15,104	87.9	709,060	83.2
Health Care and Social Assistance	1,587	95.4	17,095	48.5	674,976	40.5
Other Services (except Public Administration)	1,555	97.4	7,820	85.5	230,614	81.2
Wholesale Trade	1,180	89.0	11,067	49.6	609,204	43.9
Administrative, Support, and Waste Management	1,001	91.5	10,093	32.8	328,201	32.3
Accommodation and Food Services	783	90.1	8,258	48.3	140,223	47.6
Real Estate and Rental and Leasing	686	91.0	2,649	56.8	110,689	52.6
Manufacturing	612	94.2	8,892	61.9	389,205	57.4
Transportation and Warehousing	502	87.5	3,495	30.7	169,120	27.1
Finance and Insurance	446	82.0	3,922	45.6	250,154	40.5
Educational Services	201	90.5	2,757	34.2	86,712	41.2
Arts, Entertainment, and Recreation	185	94.9	2,786	65.3	87,919	67.3
Information	154	81.9	1,741	12.8	149,891	11.0
Management of Companies and Enterprises	36	43.9	668	15.1	71,687	18.6
Agriculture, Forestry, Fishing and Hunting	25	100.0	118	100.0	3,676	100.0
Industries not classified	9	100.0	1	100.0	694	100.0
Utilities	7	70.0	228	17.7	19,261	16.0
Mining, Quarrying, and Oil and Gas Extraction	6	85.7	94	98.9	5,019	98.9
District Total	14,247	93.4	118,934	46.5	5,103,818	42.5

U.S. SMALL BUSINESS ADMINISTRATION OFFICE OF ADVOCACY

REGULATION

RESEARCH

OUTREACH

Florida Congressional District 21

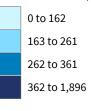
19,012Small Employer Businesses1296.4%of Employer Businesses63

126,971 Small Business Employees63.1% of Employees

\$5.1 billion Small Business Payroll62.2% of Payroll



Number of Self-Employed (Census Bureau ACS, 2017)



District Total: 49,344

Employer Businesses, Employment, and Payroll by Industry (Census Bureau SUSB, 2016)

Industry (Ranked by Small Employer Businesses)	Employer Businesses		Employment		Payroll (\$1,000)	
	Small	%	Small	%	Small	%
Professional, Scientific, and Technical Services	3,435	98.4	11,066	85.0	766,544	80.0
Health Care and Social Assistance	2,461	96.9	21,725	54.0	1,030,006	52.6
Construction	1,947	99.7	10,981	95.1	505,851	90.1
Retail Trade	1,891	89.2	10,331	29.0	367,357	36.5
Other Services (except Public Administration)	1,860	98.9	10,971	93.3	308,381	94.0
Administrative, Support, and Waste Management	1,535	97.2	10,575	73.8	327,918	75.3
Real Estate and Rental and Leasing	1,193	96.1	3,560	75.8	179,481	80.9
Accommodation and Food Services	1,178	93.9	22,036	66.6	448,294	66.4
Wholesale Trade	865	96.5	4,697	89.6	287,700	87.2
Finance and Insurance	820	90.6	3,203	47.3	226,093	35.8
Arts, Entertainment, and Recreation	437	98.2	7,878	91.3	253,957	95.1
Transportation and Warehousing	366	96.3	1,467	70.9	50,689	68.8
Manufacturing	361	98.4	3,031	81.3	137,677	69.4
Educational Services	301	98.0	3,240	72.5	104,960	73.1
Information	207	87.7	1,254	39.5	93,949	42.8
Agriculture, Forestry, Fishing and Hunting	87	100.0	241	100.0	11,341	100.0
Industries not classified	50	100.0	88	100.0	3,157	100.0
Management of Companies and Enterprises	42	53.8	603	27.0	38,834	17.1
Utilities	7	77.8	10	-	927	-
Mining, Quarrying, and Oil and Gas Extraction	3	100.0	14	100.0	205	100.0
District Total	19,012	96.4	126,971	63.1	5,143,321	62.2

U.S. SMALL BUSINESS ADMINISTRATION OFFICE OF ADVOCACY

REGULATION

RESEARCH

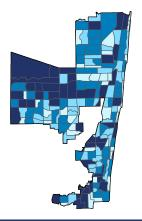
OUTREACH

Florida Congressional District 22

29,154 Small Employer Businesses

96.2% of Employer Businesses

\$9.3 billion Small Business Payroll52.6% of Payroll



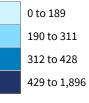
56.2%

Number of Self-Employed

197,675 Small Business Employees

of Employees

(Census Bureau ACS, 2017)



District Total: 59,205

Employer Businesses, Employment, and Payroll by Industry (Census Bureau SUSB, 2016)

	Employer Businesses		Employment		Payroll (\$1,000)	
Industry (Ranked by Small Employer Businesses)	Small	%	Small	%	Small	%
Professional, Scientific, and Technical Services	6,504	98.4	26,878	75.2	1,796,034	75.1
Health Care and Social Assistance	3,054	97.2	23,450	54.2	1,115,443	55.1
Retail Trade	2,643	90.9	16,262	33.2	619,505	39.8
Other Services (except Public Administration)	2,632	98.3	14,220	82.6	424,674	81.6
Construction	2,337	99.2	17,541	92.2	854,191	88.3
Real Estate and Rental and Leasing	2,009	96.4	5,961	62.4	344,859	61.6
Administrative, Support, and Waste Management	1,971	94.8	14,994	50.7	589,686	47.3
Wholesale Trade	1,957	94.4	12,942	68.7	833,783	60.3
Accommodation and Food Services	1,756	93.9	28,214	56.5	560,392	53.2
Finance and Insurance	1,482	90.6	8,704	38.0	799,185	34.3
Manufacturing	686	96.9	8,129	76.3	382,425	72.5
Transportation and Warehousing	666	92.9	4,384	52.5	195,626	50.1
Arts, Entertainment, and Recreation	521	96.8	5,673	60.8	179,472	62.7
Information	418	88.2	3,463	39.8	243,805	38.9
Educational Services	415	96.7	5,518	63.2	196,402	60.3
Management of Companies and Enterprises	73	49.0	1,089	10.1	118,826	8.5
Industries not classified	46	100.0	60	100.0	1,934	100.0
Agriculture, Forestry, Fishing and Hunting	19	100.0	46	100.0	2,328	100.0
Mining, Quarrying, and Oil and Gas Extraction	11	100.0	129	100.0	15,040	100.0
Utilities	6	75.0	18	22.0	724	9.4
District Total	29,154	96.2	197,675	56.2	9,274,334	52.6

U.S. SMALL BUSINESS ADMINISTRATION OFFICE OF ADVOCACY

REGULATION

RESEARCH

OUTREACH


Florida Congressional District 23

22,511 Small Employer Businesses95.9% of Employer Businesses

139,899 Small Business Employees**47.3**% of Employees

\$5.8 billion Small Business Payroll **43.1%** of Payroll

Number of Self-Employed (Census Bureau ACS, 2017)



District Total: 54,494

Employer Businesses, Employment, and Payroll by Industry (Census Bureau SUSB, 2016)

	Employer Businesses		Employment		Payroll (\$1,000)	
Industry (Ranked by Small Employer Businesses)	Small	%	Small	%	Small	%
Professional, Scientific, and Technical Services	4,665	98.8	15,924	81.7	977,756	79.3
Health Care and Social Assistance	2,753	97.6	19,223	49.2	909,787	39.7
Retail Trade	2,097	87.2	13,543	22.3	489,152	28.4
Other Services (except Public Administration)	1,905	98.2	11,077	81.5	338,451	80.2
Wholesale Trade	1,878	95.6	9,478	75.7	567,962	71.1
Real Estate and Rental and Leasing	1,763	96.8	5,384	46.6	243,558	48.1
Construction	1,540	99.5	9,925	94.1	475,825	89.3
Administrative, Support, and Waste Management	1,450	95.3	12,745	55.9	424,977	43.6
Accommodation and Food Services	1,385	92.6	21,226	49.2	402,930	43.0
Finance and Insurance	1,039	91.4	5,980	46.0	381,115	37.9
Transportation and Warehousing	520	91.4	2,923	22.5	131,724	18.7
Arts, Entertainment, and Recreation	410	94.9	3,101	42.6	75,908	29.5
Manufacturing	386	96.7	3,709	64.9	168,606	52.0
Educational Services	361	96.5	3,831	37.0	129,732	30.5
Information	290	88.1	1,244	16.0	67,078	7.7
Management of Companies and Enterprises	36	38.7	431	9.7	35,420	8.0
Industries not classified	28	100.0	38	100.0	1,725	100.0
Agriculture, Forestry, Fishing and Hunting	22	100.0	51	100.0	1,543	100.0
Utilities	10	90.9	34	-	1,276	-
Mining, Quarrying, and Oil and Gas Extraction	1	100.0	-	-	-	-
District Total	22,511	95.9	139,899	47.3	5,826,209	43.1

U.S. SMALL BUSINESS ADMINISTRATION OFFICE OF ADVOCACY

REGULATION

RESEARCH

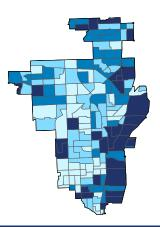
OUTREACH

Florida Congressional District 24

14,506 Small Employer Businesses**96.2**% of Employer Businesses

108,175 Small Business Employees**50.6%** of Employees

\$4.3 billion Small Business Payroll **46.0%** of Payroll



Number of Self-Employed (Census Bureau ACS, 2017)

0 to 147
148 to 240
241 to 357
358 to 1,047

District Total: 35,376

Employer Businesses, Employment, and Payroll by Industry (Census Bureau SUSB, 2016)

	Employer Businesses		Employment		Payroll (\$1,000)	
Industry (Ranked by Small Employer Businesses)	Small	%	Small	%	Small	%
Retail Trade	2,209	94.3	11,951	41.5	396,833	45.9
Professional, Scientific, and Technical Services	2,160	98.4	8,223	87.0	462,968	84.9
Wholesale Trade	1,647	96.5	13,387	80.8	624,678	76.2
Health Care and Social Assistance	1,444	96.2	17,126	35.2	688,483	26.8
Other Services (except Public Administration)	1,412	98.1	7,611	67.9	207,503	74.3
Construction	958	99.1	7,040	94.8	331,639	92.8
Real Estate and Rental and Leasing	917	95.7	3,101	80.0	138,430	81.7
Accommodation and Food Services	886	94.1	10,917	57.6	234,813	62.4
Administrative, Support, and Waste Management	672	94.1	7,086	48.3	223,990	60.5
Manufacturing	537	96.6	7,485	60.8	300,855	66.0
Transportation and Warehousing	500	92.9	3,535	47.6	130,989	47.8
Finance and Insurance	449	89.4	2,654	43.6	175,842	44.3
Arts, Entertainment, and Recreation	253	97.3	1,983	46.5	56,957	18.6
Educational Services	243	94.9	3,438	22.6	116,429	12.9
Information	201	88.2	1,481	31.1	132,010	38.5
Management of Companies and Enterprises	26	52.0	958	26.7	55,128	21.2
Industries not classified	16	100.0	9	100.0	314	100.0
Agriculture, Forestry, Fishing and Hunting	5	100.0	8	100.0	271	100.0
Mining, Quarrying, and Oil and Gas Extraction	3	100.0	-	-	-	-
Utilities	3	60.0	-	-	-	-
District Total	14,506	96.2	108,175	50.6	4,294,768	46.0

U.S. SMALL BUSINESS ADMINISTRATION OFFICE OF ADVOCACY

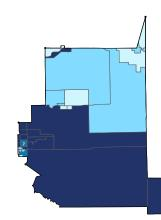
REGULATION

RESEARCH

OUTREACH

Florida Congressional District 25


22,959 Small Employer Businesses95.9% of Employer Businesses



178,988 Small Business Employees**53.7%** of Employees

\$7.0 billion Small Business Payroll **46.7%** of Payroll

Number of Self-Employed (Census Bureau ACS, 2017)



District Total: 47,337

Employer Businesses, Employment, and Payroll by Industry (Census Bureau SUSB, 2016)

Industry (Ranked by Small Employer Businesses)	Employer Businesses		Employment		Payroll (\$1,000)	
	Small	%	Small	%	Small	%
Wholesale Trade	4,407	96.6	30,797	73.6	1,508,054	64.4
Professional, Scientific, and Technical Services	2,477	97.1	10,655	75.8	595,757	71.6
Retail Trade	2,417	91.8	17,655	41.0	562,204	48.3
Construction	2,113	99.1	17,359	89.4	750,711	84.4
Transportation and Warehousing	1,973	95.0	15,258	33.5	653,125	24.8
Health Care and Social Assistance	1,834	96.5	16,998	57.6	592,575	52.6
Other Services (except Public Administration)	1,578	98.0	8,025	81.0	247,526	81.2
Administrative, Support, and Waste Management	1,334	94.1	16,047	51.3	479,140	50.7
Real Estate and Rental and Leasing	1,277	96.3	3,849	45.4	159,187	47.4
Accommodation and Food Services	1,115	92.5	13,734	49.1	259,906	45.4
Manufacturing	1,012	96.8	13,651	68.7	533,385	54.9
Finance and Insurance	722	89.4	4,529	34.8	225,671	24.4
Arts, Entertainment, and Recreation	231	95.5	3,451	74.6	105,153	80.9
Information	224	84.5	2,304	20.2	145,490	15.1
Educational Services	200	93.0	3,448	76.9	115,884	70.9
Management of Companies and Enterprises	35	44.9	977	14.3	70,006	12.2
Industries not classified	23	100.0	16	100.0	597	100.0
Agriculture, Forestry, Fishing and Hunting	21	100.0	146	100.0	4,455	100.0
Utilities	11	68.8	53	-	2,980	-
Mining, Quarrying, and Oil and Gas Extraction	8	57.1	36	6.9	6,996	15.1
District Total	22,959	95.9	178,988	53.7	7,018,802	46.7

U.S. SMALL BUSINESS ADMINISTRATION OFFICE OF ADVOCACY

REGULATION

RESEARCH

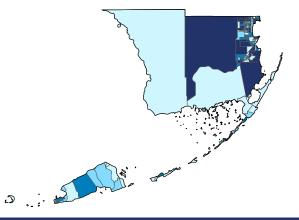
OUTREACH


Florida Congressional District 26

13,492 Small Employer Businesses**96.9%** of Employer Businesses

77,370 Small Business Employees58.7% of Employees

\$2.5 billion Small Business Payroll54.6% of Payroll







District Total: 47,774

Employer Businesses, Employment, and Payroll by Industry (Census Bureau SUSB, 2016)

Industry (Ranked by Small Employer Businesses)	Employer Businesses		Employment		Payroll (\$1,000)	
	Small	%	Small	%	Small	%
Professional, Scientific, and Technical Services	1,681	98.4	4,595	77.4	202,397	83.2
Construction	1,606	99.9	8,279	99.4	321,770	99.3
Retail Trade	1,597	92.1	9,351	33.8	254,466	36.8
Health Care and Social Assistance	1,520	97.3	9,744	53.2	317,848	40.5
Other Services (except Public Administration)	1,288	98.9	5,604	94.2	150,380	93.4
Accommodation and Food Services	1,055	94.0	15,790	62.1	351,036	61.2
Wholesale Trade	981	96.8	4,458	58.6	203,164	65.3
Administrative, Support, and Waste Management	966	97.5	5,060	76.0	137,661	69.8
Real Estate and Rental and Leasing	832	96.4	2,312	67.6	84,840	69.2
Transportation and Warehousing	554	98.6	2,045	74.7	64,932	67.6
Finance and Insurance	438	90.9	1,828	32.4	70,257	21.2
Manufacturing	326	99.4	2,989	91.9	147,187	90.9
Arts, Entertainment, and Recreation	264	96.7	1,815	63.1	49,663	79.6
Educational Services	186	97.9	2,279	95.0	65,732	93.5
Information	120	88.2	586	35.2	25,975	28.0
Agriculture, Forestry, Fishing and Hunting	51	100.0	246	100.0	5,554	100.0
Industries not classified	16	100.0	13	100.0	1,075	100.0
Management of Companies and Enterprises	15	55.6	169	7.5	8,771	5.5
Utilities	8	88.9	161	-	12,293	-
Mining, Quarrying, and Oil and Gas Extraction	5	83.3	-	-	-	-
District Total	13,492	96.9	77,370	58.7	2,477,986	54.6

U.S. SMALL BUSINESS ADMINISTRATION OFFICE OF ADVOCACY

REGULATION

RESEARCH

OUTREACH

Florida Congressional District 27

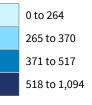
28,511 Small Employer Businesses96.8% of Employer Businesses

195,344 Small Business Employees55.1% of Employees

\$9.7 billion Small Business Payroll50.2% of Payroll



Number of Self-Employed (Census Bureau ACS, 2017)



District Total: 66,667

Employer Businesses, Employment, and Payroll by Industry (Census Bureau SUSB, 2016)

Industry (Ranked by Small Employer Businesses)	Employer Businesses		Employment		Payroll (\$1,000)	
	Small	%	Small	%	Small	%
Professional, Scientific, and Technical Services	7,499	98.0	31,886	74.3	2,493,484	65.2
Health Care and Social Assistance	3,627	98.4	27,548	51.4	1,354,567	45.1
Retail Trade	2,671	91.9	16,442	33.7	558,593	38.6
Real Estate and Rental and Leasing	2,533	98.0	7,847	84.0	384,506	79.6
Other Services (except Public Administration)	2,038	98.6	13,075	82.6	390,970	85.2
Accommodation and Food Services	1,911	95.0	39,638	58.5	932,650	54.8
Wholesale Trade	1,692	97.2	6,595	78.4	433,966	69.4
Finance and Insurance	1,559	91.4	11,071	41.1	990,973	30.6
Construction	1,341	99.5	8,979	95.9	499,818	91.8
Administrative, Support, and Waste Management	1,310	96.1	11,672	62.7	467,063	61.4
Arts, Entertainment, and Recreation	509	97.3	5,027	69.1	445,025	90.0
Information	462	89.0	2,778	46.3	228,236	41.8
Educational Services	428	96.4	6,402	40.7	225,138	35.1
Transportation and Warehousing	427	96.4	2,647	30.6	143,388	24.7
Manufacturing	386	98.5	2,680	94.8	106,329	94.4
Management of Companies and Enterprises	77	57.0	926	7.9	81,562	9.2
Industries not classified	66	100.0	83	100.0	3,795	100.0
Agriculture, Forestry, Fishing and Hunting	11	100.0	14	100.0	486	100.0
Mining, Quarrying, and Oil and Gas Extraction	8	100.0	21	100.0	1,426	100.0
Utilities	3	75.0	13	-	252	-
District Total	28,511	96.8	195,344	55.1	9,742,227	50.2