REGULATION • RESEARCH • OUTREACH

PUERTO RICO





3,084 net jobs lost



BUSINESSES 43,478 small establishments

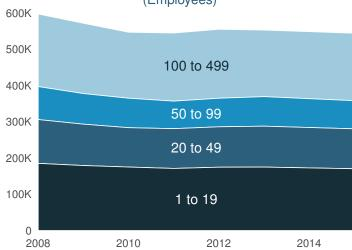


TRADE \$71.9B in total exports*

Jobs, establishments, and exports are from the 2015 County Business Patterns (CBP) and 2016 Government Development Bank (GDB) data. Data were collected prior to the hurricanes of 2017.

ECONOMIC OUTPUT AND EMPLOYMENT

Figure 1: Puerto Rico Employment by Establishment Size (Employees)



- The Puerto Rico economy grew at an annual rate of 0.8% to \$105.0 billion in 2016 while per capita income increased 3.7% to \$30,516 in 2016. (Source: GDB)
- The number of private sector employees in Puerto Rico decreased 0.5% to 677,974 in 2015. (Source: CBP)
- Figure 1 displays private sector employment for establishments with fewer than 500 employees from 2008 to 2015.
 Establishments with fewer than 100 employees have the largest share of overall employment. (Source: CBP)
- Table 1 provides additional details on Puerto Rico employment by industry. (Source: CBP)

The Small Business Profiles are produced by the US Small Business Administration's Office of Advocacy. Each report incorporates the most up-to-date government data to present a unique snapshot of small businesses.

INTERNATIONAL TRADE

- Figure 2 displays the evolution of Puerto Rico imports, exports, and trade balance from 2007 to 2016. (Source: GDB) 60B
- In 2016, Puerto Rico total exports increased 3.6% to \$71.9 billion, while its total imports increased 0.2% to \$43.3 billion. ^{40B} This resulted in a 2016 trade surplus of \$28.5 billion. (Source: GDB)
- * Exports and imports reflect trade between Puerto Rico and the rest of the world, including the US.

Economic growth and trade statistics for Puerto Rico are expressed in nominal US dollars. Values labeled 's' in Table 1 were withheld by the -20B Census Bureau because they do not meet publication standards or could disclose information regarding individual businesses.

Figure 2: Puerto Rico Exports and Imports (\$)

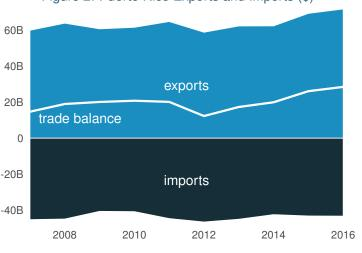


Table 1: Puerto Rico Employment, Establishments, and Payroll by Industry, 2015. (Source: CBP)

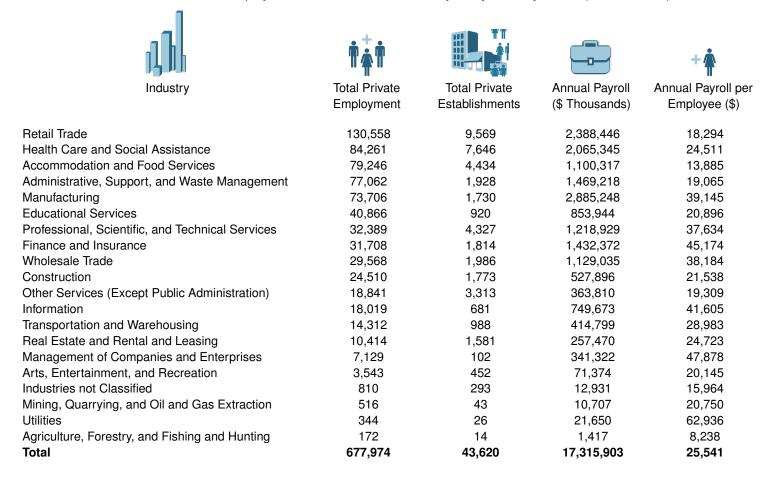
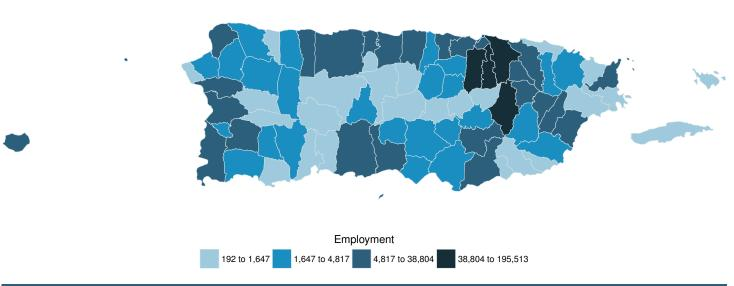


Figure 3: Puerto Rico Employment by Municipality, 2015. (Source: CBP)



REFERENCES

The Small Business Profiles, source data, and methodology are available at https://go.usa.gov/xQT4w.

BLS Bureau of Labor Statistics, US Department of Labor CBP County Business Patterns, US Census Bureau GDB Government Development Bank for Puerto Rico